

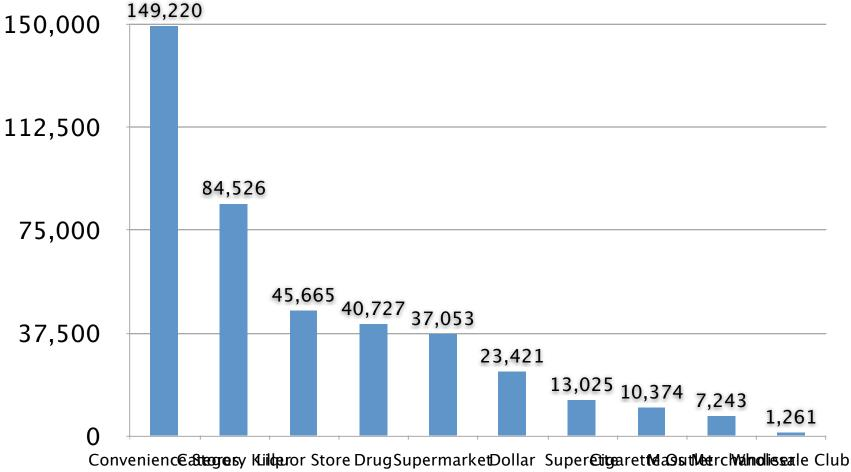
The Convenience Market: Under Pressure from Washington

John Eichberger Vice President, Government Relations, NACS Executive Director, The Fuels Institute

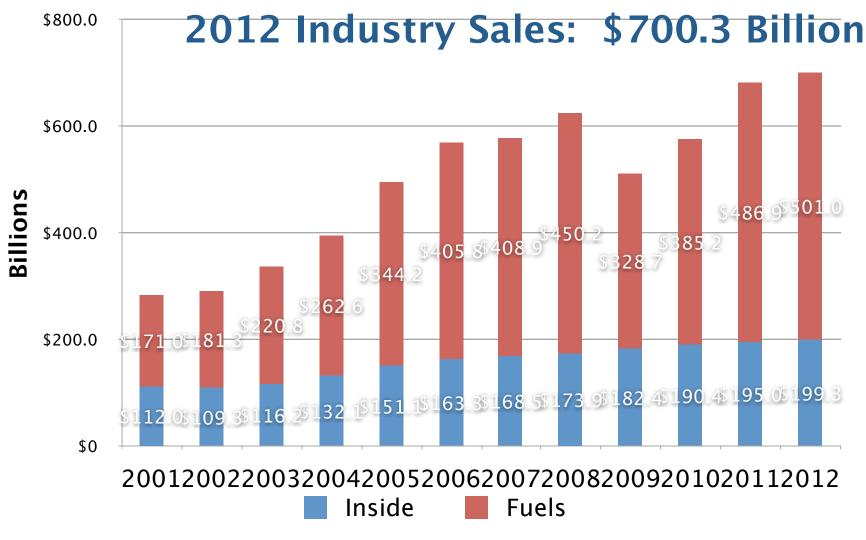


Size of Industry

2012 Store Count



Industry Performance



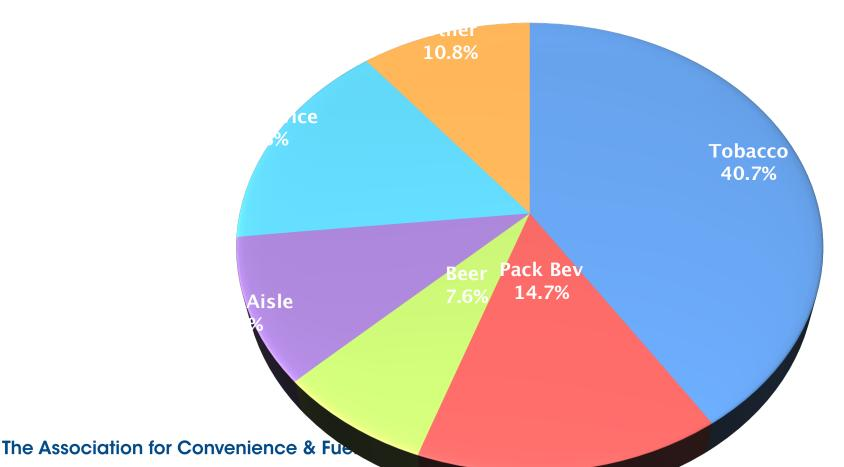


Industry in US Economy

- 4.5% of U.S. GDP
 1 of every \$22 spent in U.S.
- 160,000 million transactions per day
 -1/2 U.S. population every day
- Nearly 40 million fill-ups per day
 - More than 80% of U.S. gasoline consumption
- \$171 billion in federal, state, local taxes collected

Top Categories

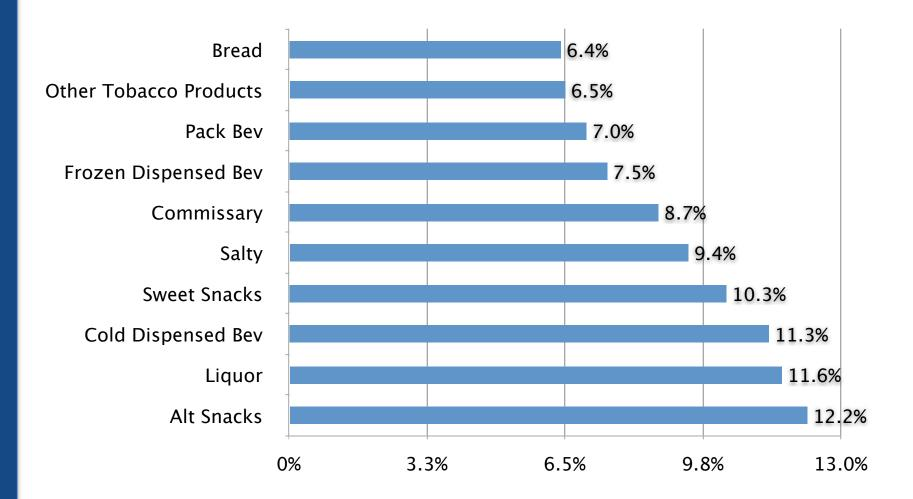
- Motor Fuels 71.5% total sales
- Inside Store 28.5% total sales Inside Sales



Top Ten Categories

- Cigarettes
- Packaged Beverage
- Beer
- Other Tobacco Products
- Salty Snacks
- Candy
- Packaged Sweet Snacks
- Milk
- Ice Cream
- General Merchandise

Inside Sales Growth





Government Officials Focused on Several Key Categories



Tobacco: 40.7% Inside Sales, \$58k/mo

- Still largest category, but under pressure
- FDA Regulatory Authority
- Graphic Warning Labeling Requirements
 - SCOTUS Denied Challenge Last Month
- Tobacco Tax:
 - President Proposed 94 cent per pack increase



Alcohol:

Beer - 7.6% inside sales; 11% growth since 2010;

- Special Occupational Tax
 - \$250 to pay for Civil War
 - 10 year battle
 - Repealed in 2004?
- President's Proposal:
 - Reinstate an alcohol retailer user fee
 - Past proposals = \$300 per outlet
 - Pay for enforcement activities
- Myriad state beer bills

NACS.

Food Service and Nutrition:

Snacks – 10.4%, \$12k/mo; Foodservice – 15.8%;

• Among most important categories...and growing

- Foodservice sales up 24% since Jan 2010

- Menu Labeling Regulations
 - FDA's Proposal
 - 50% floor space dedicated to food sales
 - Includes pre-packaged, labeled products
 - NACS' Counter Proposal
 - 50% of sales "restaurant type food"
 - Pre-packaged, pre-labeled excluded from numerator
 - All sales included in denominator

NACS. Food Service and Nutrition

- Local Efforts
 - Mayor Bloomberg tries to ban 16 oz sugary beverages
 - DC trying to follow NY lead
 - Cities and locals using federal grants to run ad campaigns against foods considered "unhealthy"
 - CA bill 1 cent per ounce = \$1.44
- Federal Efforts
 - "Let's Move"
 - Sugar taxes
 - Salt restrictions
 - Portion control



CUT YOUR PORTIONS. CUT YOUR RISK. » Call 3II for your Healthy Eating Packet

Motor Fuels: \$501 billion, 71.5% of sales

The Association for Convenience & Fuel Retailing

Source: U.S. Energy Information Administr

NACS. Hig


Highlights: Next 28 Years

- US Population will increase 28% = 404 million
- US GDP will increase 95.9% = \$26.6 trillion
- LDV inventory will increase 26.7% = 283.7 million
- VMT will increase 39.9% = 3.7 trillion miles
- US Energy consumption will increase 12.0%
 Transportation energy consumption will increase 1.8%

The Association for Convenience & Fuel Retailing

Source: US Energy Information

NACS. Liquid Fuel Market Changes



The Association for Convenience & Fuel Retailing

Source: U.S. Energy Information

RFS - Then and Now

	2007 EIA Forecast Gasoline Demand	Total RFS as % of Forecast Market (excl. biodiesel)	2013 EIA Forecast Gasoline Demand	RFS as % of Forecast Market (excl. biodiesel/ E85)
2012	153.7	9.24%	133.8	10.5%
2013	155.7	9.99%	133.8	11.5%
2014	157.7	10.87%	131.8	12.4%
2015	159.9	12.20%	131.2	14.2%
2016	161.9	13.13%	130.6	15.5%
2017	164.0	14.03%	130.0	16.9%
2018	166.1	15.05%	129.2	18.6%
2019	168.3	16.05%	128.5	20.3%
2020	170.4	17.01%	127.9	22.2%
2021	172.7	18.53%	126.2	24.8%
2022	174.9	20.01%	124.5	27.4%

Motor Fuels Profitability

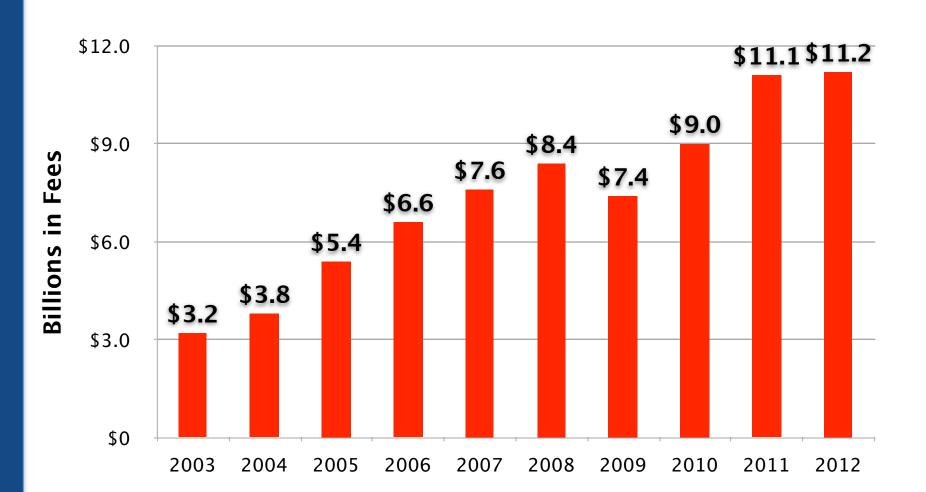


Mobile Commerce

- Coming to the market quickly

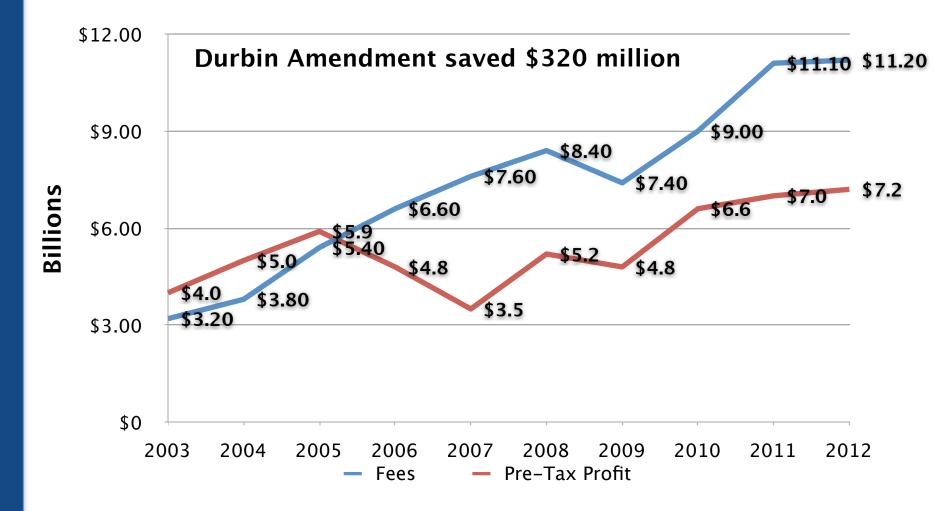
 51% of consumers own smart phones
- All stakeholders trying to "own" system:
 - Card networks
 - Cell networks
 - Device manufacturers
 - Mass merchandisers
- How security system is structured will

Swipe Fees





Swipe Fees





Swipe Fees

Legislative Status:

- Senate effort to repeal Durbin failed last Congress: Vote 54 - 45
- No current congressional efforts

Legal Status:

- "Settlement" of \$7.2 billion
- NACS opposing and opting out of "Settlement"
- Court to decide sometime this year



Speaker's Corner: The U.S. Congress





Questions?

John Eichberger NACS <u>jeichberger@nacsonline.com</u>